



Coordinator/Router

Coordinator and Router for use in the Itron EquaScan FNet system

The EquaScan Coordinator and Router form the core of the Itron EquaScan FNet system for automated remote wireless readings with high endpoints density. The devices guickly, efficiently and securely collect the data from the measuring endpoints within the fixed network system.

FEATURES

- » Multipe encrypted data transmission
- » End-to-end protection
- » Scalable up to 2,000 endpoints
- » Several fixed networks in wireless range can be operated in parallel
- » Automatic bi-band communication within a network for optimum reliability
- » Self-adaptive dynamic communication (wireless modules/fixed network)

The EquaScan FNet system is an innovative 2-way radio system that has been specially developed to reliably capture properties with high endpoints density. The system enables measurement data of any type to be collected in an efficient, reliable and secure way. The EquaScan FNet system enables all endpoints belonging to the EquaScan family to be integrated. An EquaScan FNet system consists of a coordinator and can be extended with up to 19 routers. This means that also larger building installations can be covered efficiently. The coordinator can be ordered in 2 versions: battery or mains powered.

Scalable

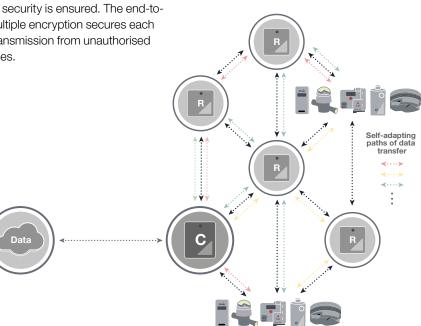
The system can collect data from up to 2,000 end points. An EquaScan FNet system is a self-adaptive network topology and thus offers optimum flexibility for a great variety of building types.

Secure data transmission

Thanks to the use of the most up-to-date cryptographic methods, a high degree of data security is ensured. The end-toend multiple encryption secures each data transmission from unauthorised accesses.

Set-up, extension and maintenance of a network is possible on site without software tools. Moreover, network parametrisations can be conveniently carried out wirelessly on site by means of EquaScan Master^{RF}.

Existing EquaScan walk-by installations can be transformed into an fixed network installation via EquaScan MasterRF at any time without the need to enter the apartments.



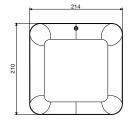
Self-adaptive network topology and dynamic communication within fixed network system.

Technical data

| Specifications | |
|----------------------------------|------------------------------------------------------------------------------------|
| Ambient temperature in operation | Between 0°C and +55°C |
| Storage temperature | +0°C to +55°C < 1 year. Recommended temperature below 30°C |
| Transport temperature | Between -20°C and 70°C (< 72 hours continuous; Temperature change max. ±20°C/hour) |
| Versions | Battery powered Mains powered |
| Protection type | IP43 (mounted in casing) Class II when mains powered 110V230V AC 50/60Hz |

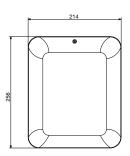
| Radio specifications | | |
|---------------------------------|--------------------------------------------------------------------------------|--|
| Coordinator <> Router | | |
| Protocol | Proprietary Itron protocol | |
| Modulation | GFSK scheme (Gaussian frequency shift keying) | |
| Frequency band | Bi-band 433/868 MHz band | |
| Transmission power | 433 MHz Transmission power max. 10 mW 868 MHz Transmission power max. 25 mW | |
| Coordniator <> Server | | |
| GPRS-Modem | Quad-band for 3G/2G mode | |
| Coordniator/Router <> endpoints | | |
| Protocol | EN 13757-3/-4 wireless M-BUS | |
| Operating mode | C2-Mode | |
| Frequency band | 868 MHz band | |
| Transmission power | Max. 25 mW | |

ROUTER DIMENSIONS





COORDINATOR DIMENSIONS







Join us in creating a more **resourceful world**. To learn more visit **itron.com**

While Itron strives to make the content of its marketing materials as timely and accurate as possible, Itron makes no claims, promises, or guarantees about the accuracy, completeness, or adequacy of, and expressly disclaims liability for errors and omissions in, such materials. No warranty of any kind, implied, expressed, or statutory, including but not limited to the warranties of non-infringement of third party rights, title, merchantability, and fitness for a particular purpose, is given with respect to the content of these marketing materials. © Copyright 2016 Itron. All rights reserved. SYS-0059.0-EN-05.18

ITRON METERING

Allmess GmbH Am Voßberg 11 23758 Oldenburg i.H. Germany

Phone: +49 4361 625-0 **Fax:** +49 4361 625-250